2017 national curriculum assessments

Key stage 1


Phonics screening check

Pupils' materials



Phonics Screening Check

Wednesday 4th March 2020



Red Rose Primary School - Phonics


What is Letters and Sounds?

This programme sets out a detailed and systematic programme for teaching phonics skills to children with the aim of them becoming fluent readers by the age of seven.

It aims to build children's speaking and listening skills as well as preparing children to learn to read by developing their phonic knowledge and skills.

Children are taught how to:

- blend phonemes in a word to read
- listen for phonemes in words to spell
- Irregular, high frequency words
- say the phoneme first and then the letter name



How many sounds are there?

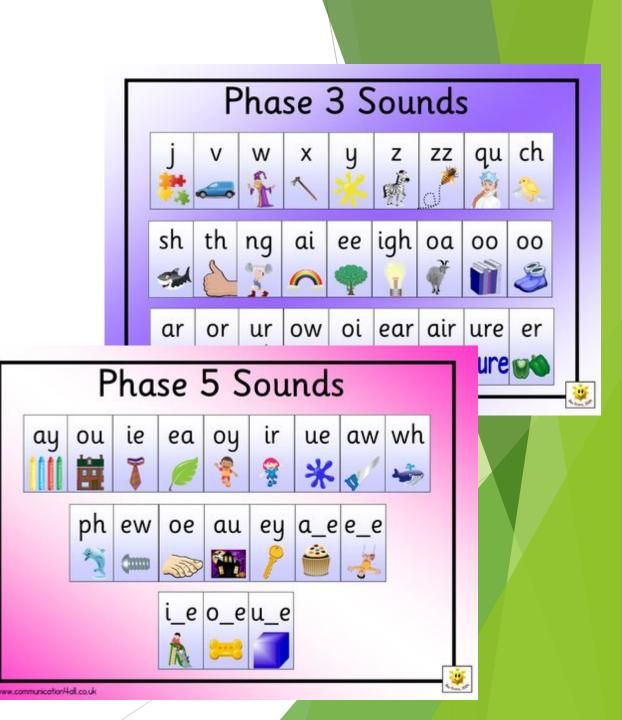
 There are 44 phonemes (sounds) for example,

a, e, t, ch,

 However there are 144 ways of representing these 44 phonemes (sounds)

For example, the long vowel sound i can be made using:

igh, ie, y, i-e night, pie, my, bike



What is the screening?


- To screen whether individual children have learnt phonic decoding to an appropriate standard.
- The screening will be completed by all Y1 children during the week commencing Monday 8th June 2020.
- It will be delivered by a familiar adult to the child in a quiet setting.

2018 national curriculum assessments

Key stage 1

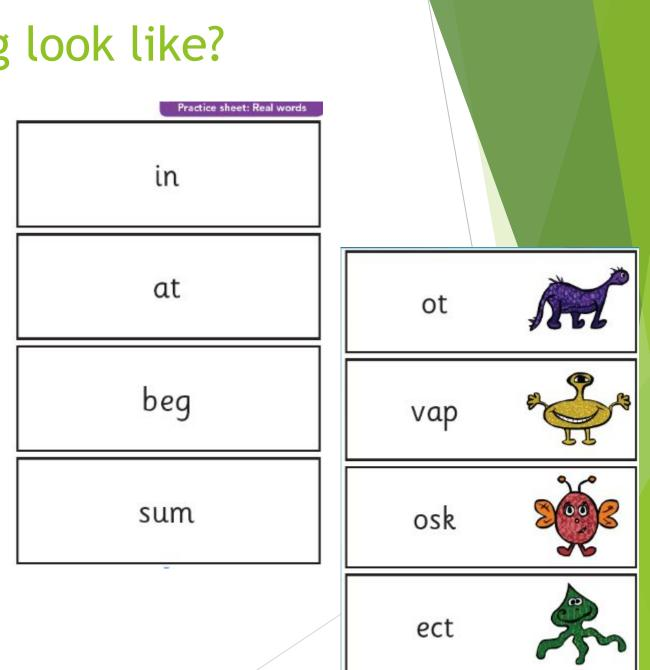
Phonics screening check

Pupils' materials



What does the screening look like?

- The children will be asked to read a series of 40 words one to one.
- Words will be both real and 'pseudo'.
- Pseudo words will have a character to go alongside it.
- The words use taught graphemes from Letters & Sounds.



Assessment

Screening check: Answer sheet

First name	
Last name	

Screening check responses: Please tick the appropriate box for each word. The use of the comment box is optional.

	Sectio	n 1		Section 2			
Word	Correct	Incorrect	Comment	Word	Correct	Incorrect	Comment
tox		1 1		voo			
bim		1 1		jound			
vap		1 1		terg			
ulf		1 1		fape			
geck		1 1		snemp			
chom	1	1 1		blurst			
tord	1	1 1		spron			
thazz	1			stroft		1	
blan	1			day			
steck	1	1		slide			
hild	0	1		newt		1	
quemp	0	1 1		phone			
shin	1	1		blank		1 1	
gang				trains		1	
week		1 1		strap			
chill		1		scribe		1	
grit				rusty			
start				finger			
best				dentist		1	
hooks				starling			

- While your child is reading the real and pseudo words, the familiar adult will be recording which they get correct and incorrect.
- The adult can also make comment of any errors to support future teaching.

- There is a National Expectation which was 32/40 last year.
- You will find out your child's result as part of the end of year report to parents.

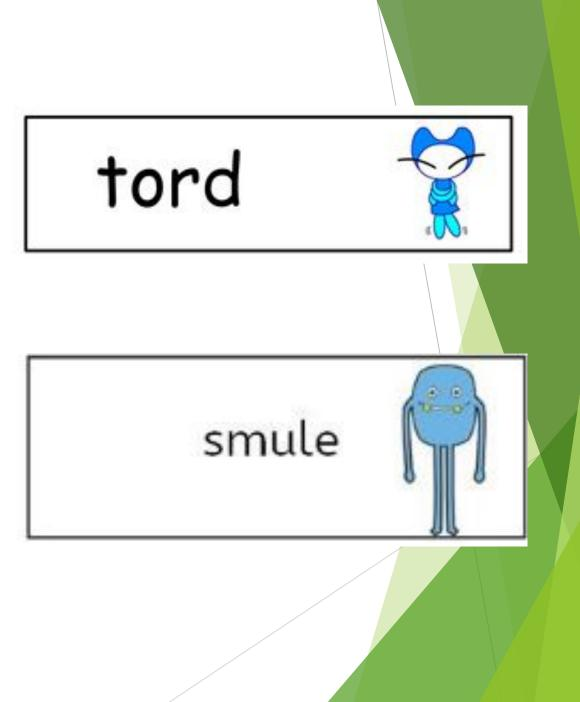
Support in school

- Daily phonics sessions with a focus on all the Letters and Sounds phases.
- Weekly whole class reading sessions.
- Intervention for children who, based on current assessments, have been identified as potentially performing below expectations or for those needing a 'boost'.



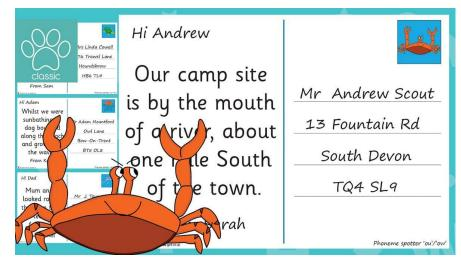
Common errors

- mixing up b, d and sometimes p
- blending letters in the wrong order/missing out letters (e.g. str) when 'putting the word back together'
- reading diagraphs incorrectly eg 'ar' as 'ur'
- not recognising digraphs as distinct units of sound e.g saying i - g - h as opposed to 'igh'
- pronouncing split digraphs incorrectly
- guessing words eg: scribe to scribble, nigh to night, tabe to table



Support at home





- Phoneme pronunciation The most important thing you can do as a parent is to correctly pronounce the phonemes. (<u>www.mrthorne.com</u>)
- Practise segmenting and blending real and nonsense words.

ch-ar-t

s-n-ai-l

n-ur-t

Reading - spotting